COMPANY PRESENTATION

vidrala

MARCH 2015



DISCLAIMER

This presentation includes or may include representations or estimations concerning the future about intentions, expectations or forecasts of VIDRALA or its management, which may refer to the evolution of its business performance and its results. These forward looking statements refer to our intentions, opinions and future expectations, and include, without limitation, statements concerning our future business development and economic performance. While these forward looking statements represent our judgment and future expectations concerning the development of our business, a number of risks, uncertainties and other important factors could cause actual developments and results to differ materially from our expectations. These factors include, but are not limited to, (1) general market, macroeconomic, governmental and regulatory trends, (2) movements in local and international securities markets, currency exchange rates and interest rates as well as commodities, (3) competitive pressures, (4) technological developments, (5) changes in the financial position or credit worthiness of our customers, obligors and counterparties. The risk factors and other key factors that we have indicated in our past and future filings and reports, including those with the regulatory and supervisory authorities (including the Spanish Securities Market Authority – Comisión Nacional del Mercado de Valores - CNMV), could adversely affect our business and financial performance. VIDRALA expressly declines any obligation or commitment to provide any update or revision of the information herein contained, any change in expectations or modification of the facts, conditions and circumstances upon which such estimations concerning the future have been based, even if those lead to a change in the strategy or the intentions shown herein. This presentation can be used by those entities that may have to adopt decisions or proceed to carry out opinions related to securities issued by VIDRALA and, in particular, by analysts. It is expressly warned that this document may contain not audited or summarised information. It is expressly advised to the readers of this document to consult the public information registered by VIDRALA with the regulatory authorities, in particular, the periodical information and prospectuses registered with the Spanish Securities Market Authority – Comisión Nacional del Mercado de Valores (CNMV).

INDEX

- General overview
- Business fundamentals
- Business figures
- Acquisition of Encirc

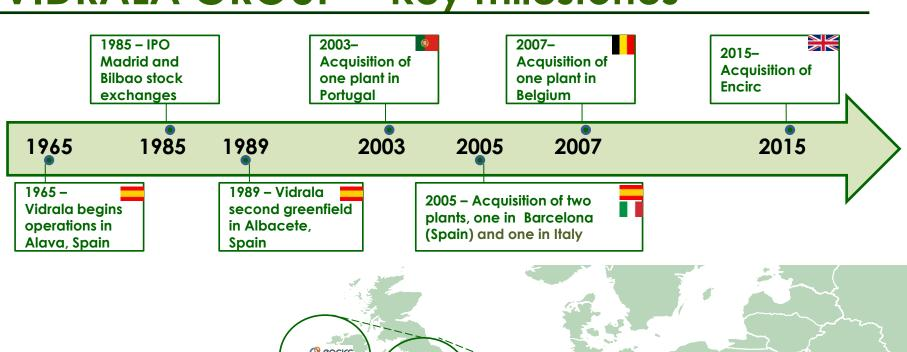




VIDRALA GROUP - Overview

- V Vidrala is Western Europe's fourth glass container manufacturer through eight complementary sites located in five countries (Spain, Portugal, Italy, Belgium and the United Kingdom).
- Vidrala supplies glass containers for a wide variety of products in the beverage and food industry, selling more than 3.5 billion bottles and jars per year to more than 1,500 clients and managing an annual turnover of approx. EUR 470 million.
- Vidrala is public listed on the Spanish Stock Exchange. The Company has a market capitalisation of over EUR 1bn.
- V Vidrala acquired in 2015 ENCIRC, a glass packaging manufacturer operating two sites in UK and Ireland.

VIDRALA GROUP - Key milestones





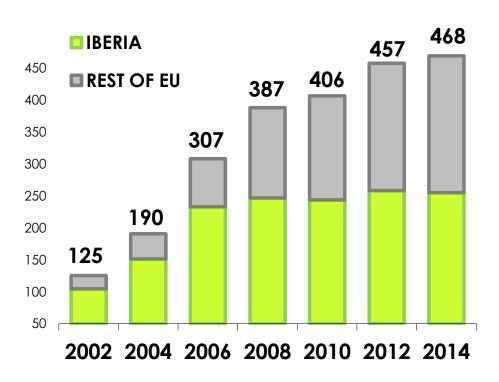


VIDRALA GROUP – Business profile

Towards an international projection...

SALES BREAKDOWN BY COUNTRY

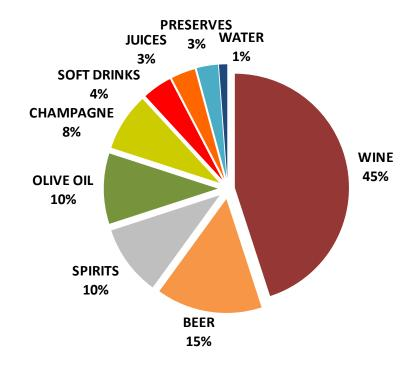
2002-2014. EUR mm.



... Optimizing the product mix

SALES BREAKDOWN BY PRODUCT

5 years average. As a percentage of sales.



VIDRALA GROUP – Business profile

₩ # OF CUSTOMERS: 1,518

V TOP 10 CUSTOMERS: 28.9%

































V CUSTOMER LOYALTY: 96%

INDEX

- General overview

- Business fundamentals

- Business figures
- Acquisition of Encirc



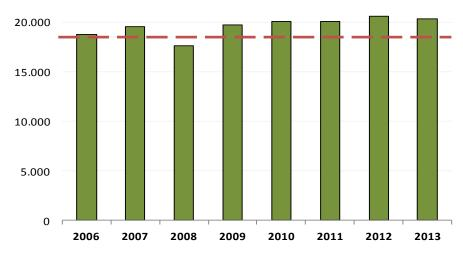


BUSINESS FUNDAMENTALS – The market

The glass
packaging
market in
Europe:
a solid and
stable market

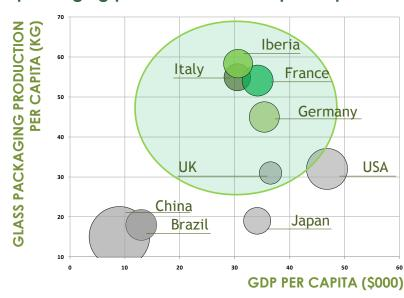
Our key
geographical
markets,
the leading
glass
packaging
producers

Demand for food and beverage packaging in Western Europe (2006-2013) In thousands of tons. Source: FEVE



Average: c.19mm tons per year

Glass packaging production vs. GDP per capita



BUSINESS FUNDAMENTALS – The product

Glass, the preferred material: premium products

GLASS SHARE IN RIGID PACKAGING FOR FOOD AND BEVERAGES IN WESTERN EUROPE

YEAR 2013



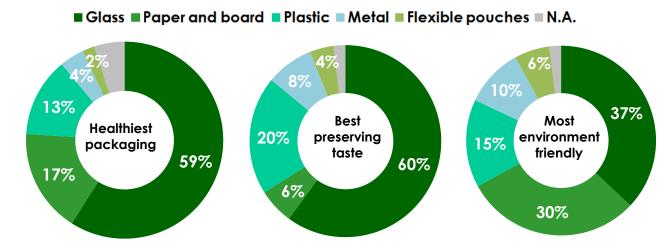
GLASS SHARE IN RIGID PACKAGING FOR TOP* BEVERAGES IN WESTERN EUROPE

YEAR 2013



*Wine, beer, spirits, soft drinks, food

Glass, the preferred material: health and environment Survey about preferred packaging material for food and beverage



Source: Consumer trends report 2012.

INDEX

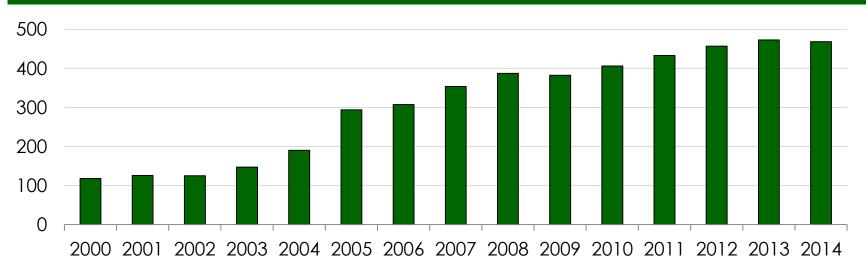
- General overview
- Business fundamentals
- Business figures
- Acquisition of Encirc



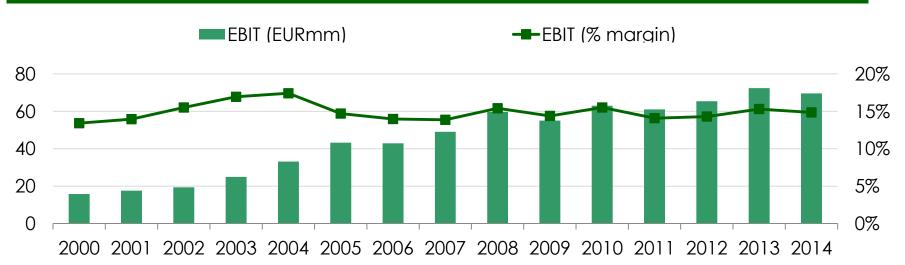


VIDRALA – Profitable growth

REVENUES (EUR mm)



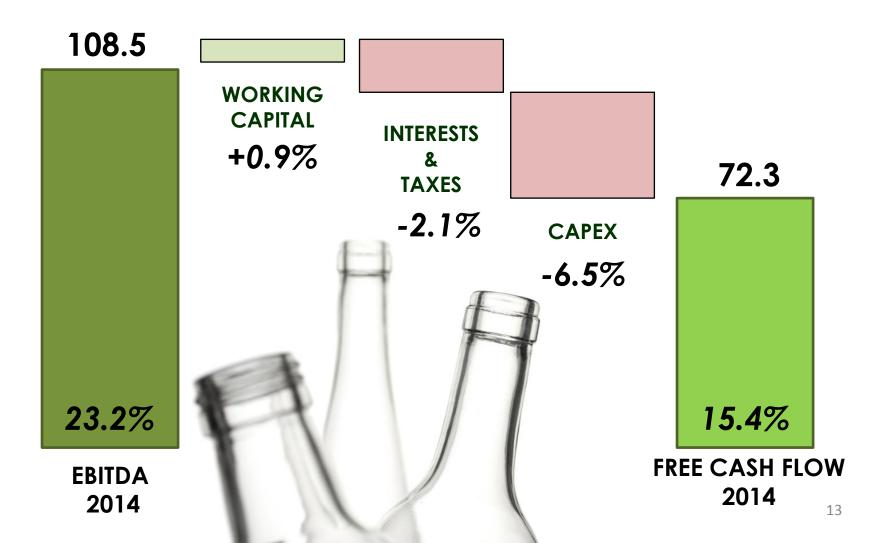
EBIT (EUR mm and % margin)



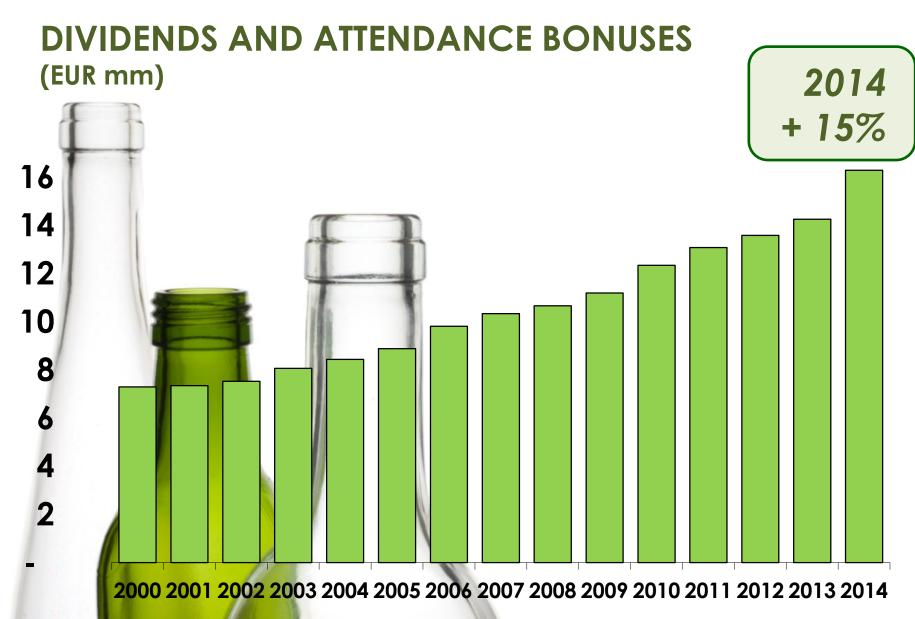
VIDRALA – Focused on cash generation

CASH GENERATION IN 2014

EUR in millions and as a percentage of sales



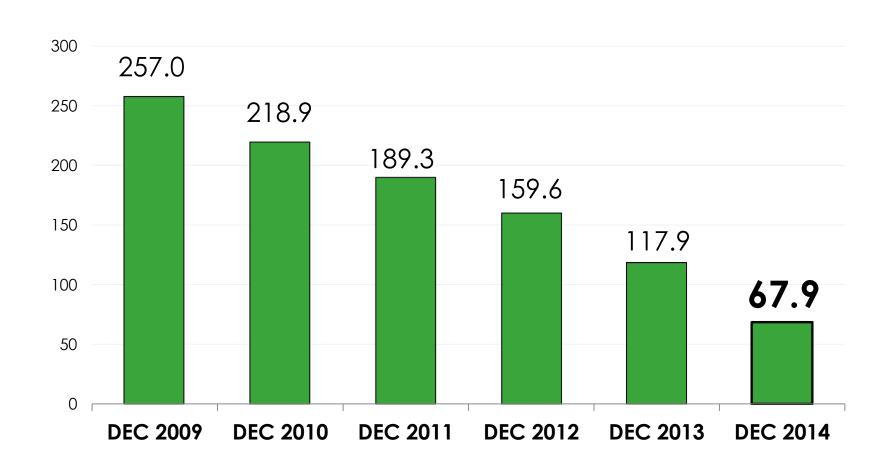
VIDRALA - Shareholder remuneration



VIDRALA - Deleveraging profile

FINANCIAL PROFILE

DEBT SINCE 2009 AT YEAR END EUR mm



INDEX

- General overview
- Business fundamentals
- Business figures
- Acquisition of Encirc









I. ENCIRC LIMITED - DESCRIPTION

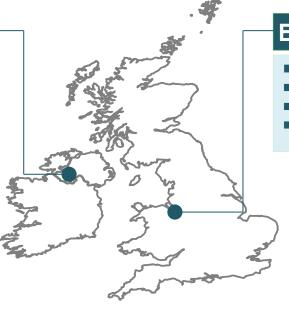


- Encirc Glass is a glass packaging manufacturer for the food and beverage markets in UK and Ireland.
- It operates two sites: Derrylin in Northern Ireland and Elton in England.
- It is the sole player in Ireland and the second player within the UK (roughly 27% market share).
- Sales: FY2013 £237m, FY2014 £245m.
- EBITDA: FY2013 £42m, FY2014 £46m.

DERRYLIN

- County Fermanagh, Northern Ireland, UK
- Built in 1998
- The only glass container plant in Ireland





ELTON

- County Chesire, England, UK
- Built in 2005
- Largest glass container plant in Europe
- Includes filling and logistics facilities



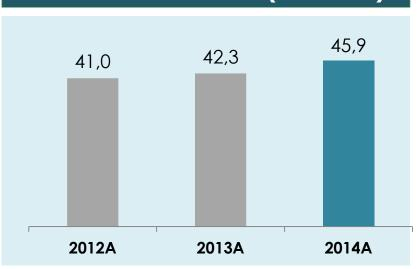
I. ENCIRC LIMITED - FINANCIALS







EBITDA 2012A-2014A (GBP mm)





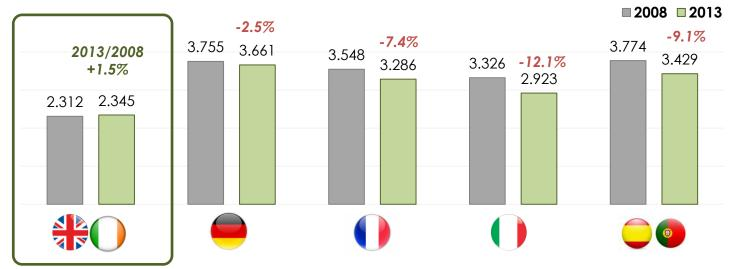
II. UK&IRELAND - THE GLASS PACKAGING MARKET



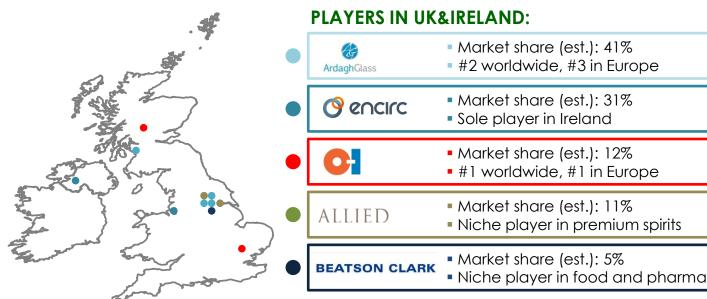
MAIN GLASS PACKAGING MARKETS IN EUROPE

SALES BY MARKET (IN '000 TONS)

Source: FEVE



UK GLASS
PACKAGING
MARKET.
BREAKDOWN
BY PLAYERS.

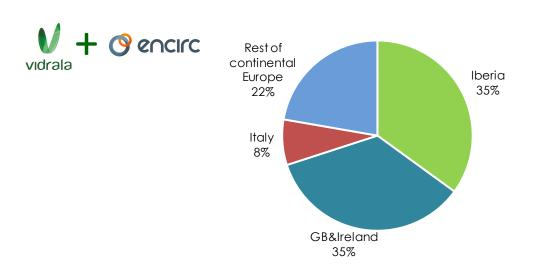


III. TRANSACTION RATIONALE



2014 REVENUES BY GEOGRAPHY





III. TRANSACTION RATIONALE



2014 REVENUES BY PRODUCT-MIX

