

# **2016 FIRST HALF RESULTS**

July 22, 2016

## DISCLAIMER

This presentation includes or may include representations or estimations concerning the future about intentions, expectations or forecasts of VIDRALA or its management. which may refer to the evolution of its business performance and its results. These forward looking statements refer to our intentions, opinions and future expectations, and include, without limitation, statements concerning our future business development and economic performance. While these forward looking statements represent our judgment and future expectations concerning the development of our business, a number of risks, uncertainties and other important factors could cause actual developments and results to differ materially from our expectations. These factors include, but are not limited to, (1) general market, macroeconomic, governmental and regulatory trends, (2) movements in local and international securities markets, currency exchange rates and interest rates as well as commodities, (3) competitive pressures, (4) technological developments, (5) changes in the financial position or credit worthiness of our customers, obligors and counterparties. The risk factors and other key factors that we have indicated in our past and future filings and reports, including those with the regulatory and supervisory authorities (including the Spanish Securities Market Authority – Comisión Nacional del Mercado de Valores - CNMV), could adversely affect our business and financial performance. VIDRALA expressly declines any obligation or commitment to provide any update or revision of the information herein contained, any change in expectations or modification of the facts, conditions and circumstances upon which such estimations concerning the future have been based, even if those lead to a change in the strategy or the intentions shown herein. This presentation can be used by those entities that may have to adopt decisions or proceed to carry out opinions related to securities issued by VIDRALA and, in particular, by analysts. It is expressly warned that this document may contain not audited or summarised information. It is expressly advised to the readers of this document to consult the public information registered by VIDRALA with the regulatory authorities, in particular, the periodical information and prospectuses registered with the Spanish Securities Market Authority – Comisión Nacional del Mercado de Valores (CNMV).

# H1 2016 KEY FIGURES

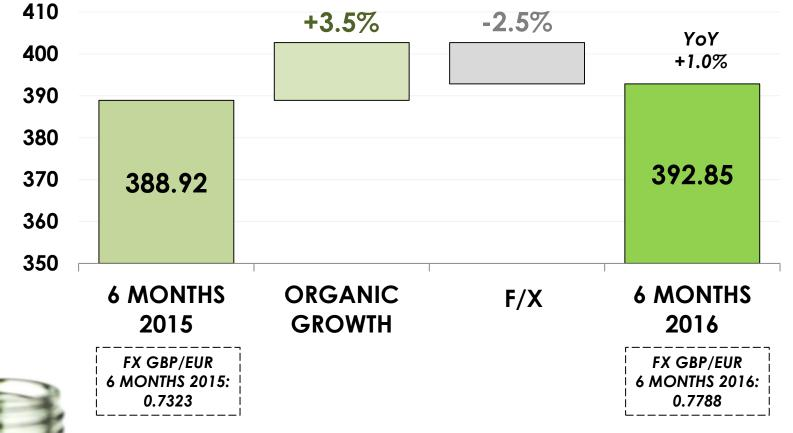


	EUR in millions	H1 2016	Change (yoy)
	Sales EBITDA EBIT Net income	392.8 85.6 46.6 33.8	+1.0% +9.1% +12.6% +18.3%
	EPS (EUR/share)	1.36	+18.3%
vidrala	Free cash flow Debt	49.7 369.9	21.9%



### YEAR OVER YEAR CHANGE EUR in millions

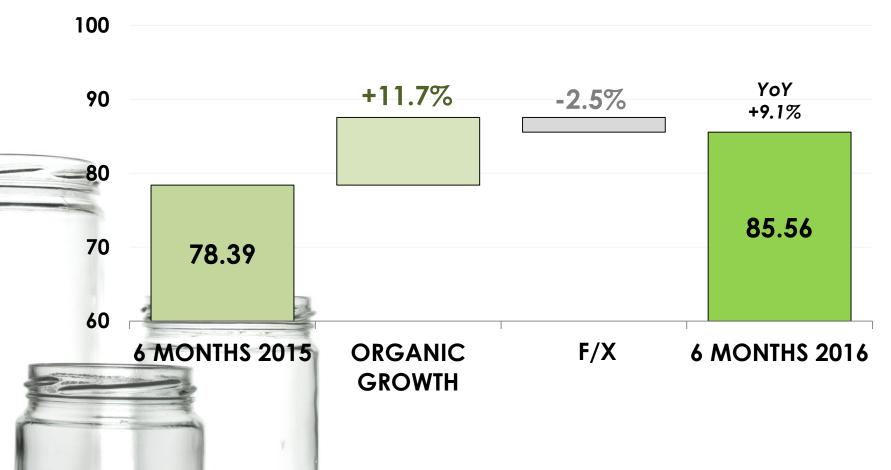






## YEAR OVER YEAR CHANGE

EUR in millions

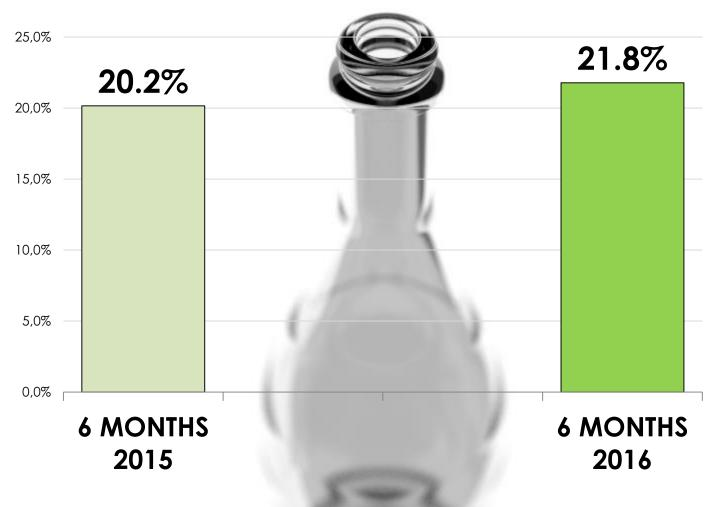




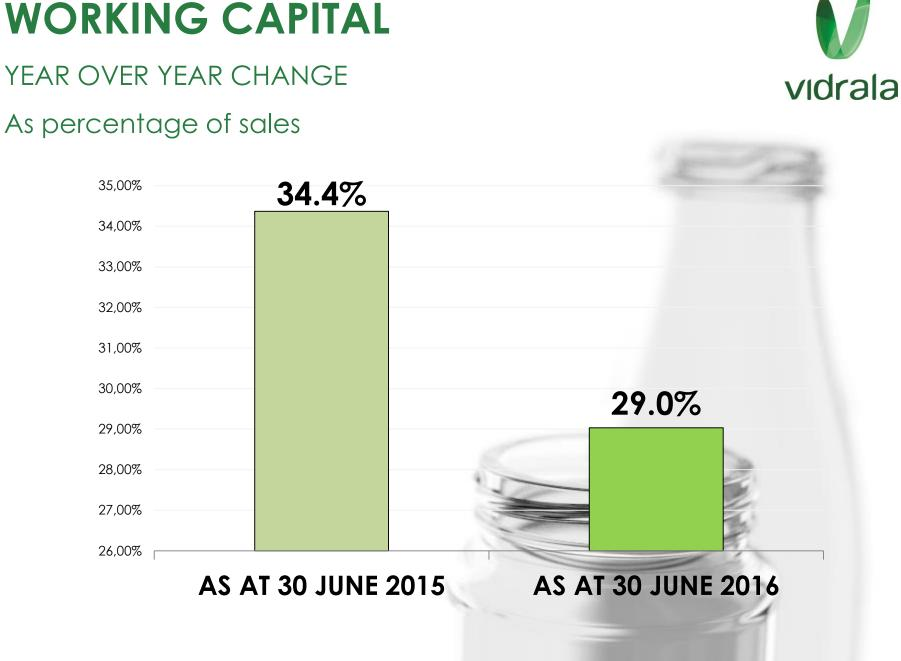
# **OPERATING MARGINS (EBITDA)**

### YEAR OVER YEAR CHANGE

### As percentage of sales





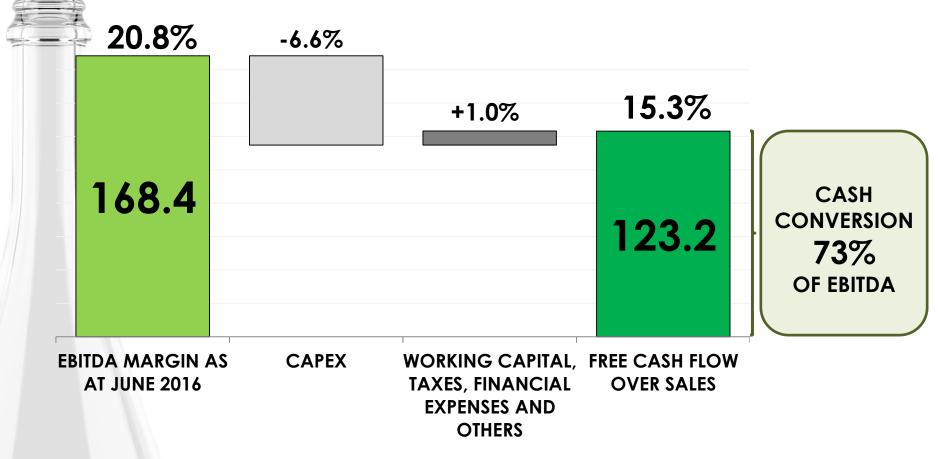


#### 

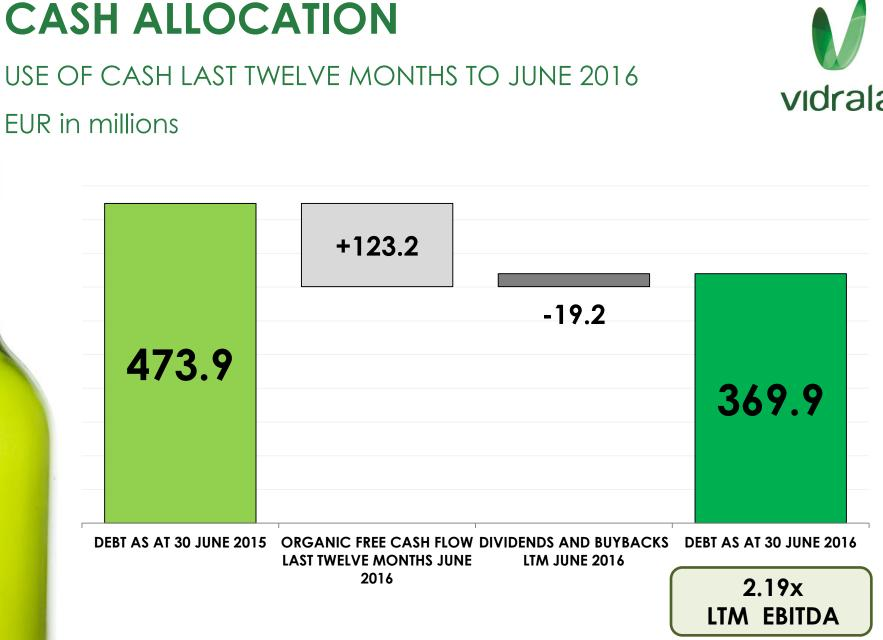
# **CASH PROFILE**

CASH GENERATION LAST TWELVE MONTHS TO JUNE 2016

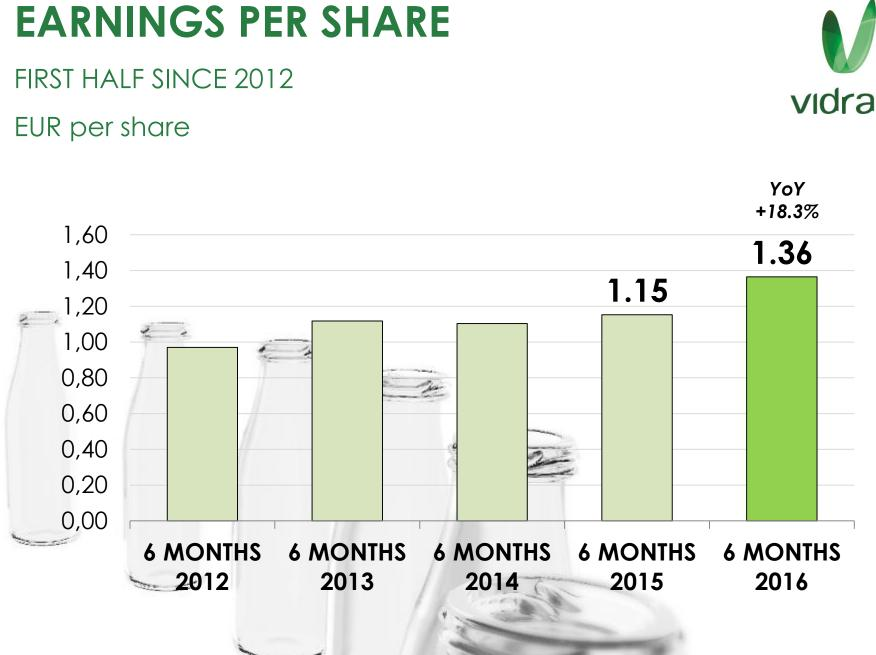
EUR in millions and as percentage of sales













## **DEBT EVOLUTION**

### QUARTER BY QUARTER CHANGE

### EUR in millions

