

2015 Full Year Results

February 24, 2016



DISCLAIMER

This presentation includes or may include representations or estimations concerning the future about intentions, expectations or forecasts of VIDRALA or its management, which may refer to the evolution of its business performance and its results. These forward looking statements refer to our intentions, opinions and future expectations, and include, without limitation, statements concerning our future business development and economic performance. While these forward looking statements represent our judgment and future expectations concerning the development of our business, a number of risks, uncertainties and other important factors could cause actual developments and results to differ materially from our expectations. These factors include, but are not limited to, (1) general market, macroeconomic, governmental and regulatory trends, (2) movements in local and international securities markets, currency exchange rates and interest rates as well as commodities, (3) competitive pressures, (4) technological developments, (5) changes in the financial position or credit worthiness of our customers, obligors and counterparties. The risk factors and other key factors that we have indicated in our past and future filings and reports, including those with the regulatory and supervisory authorities (including the Spanish Securities Market Authority – Comisión Nacional del Mercado de Valores - CNMV), could adversely affect our business and financial performance. VIDRALA expressly declines any obligation or commitment to provide any update or revision of the information herein contained, any change in expectations or modification of the facts, conditions and circumstances upon which such estimations concerning the future have been based, even if those lead to a change in the strategy or the intentions shown herein. This presentation can be used by those entities that may have to adopt decisions or proceed to carry out opinions related to securities issued by VIDRALA and, in particular, by analysts. It is expressly warned that this document may contain not audited or summarised information. It is expressly advised to the readers of this document to consult the public information registered by VIDRALA with the regulatory authorities, in particular, the periodical information and prospectuses registered with the Spanish Securities Market Authority – Comisión Nacional del Mercado de Valores (CNMV).

FY 2015 KEY FIGURES



	EUR in millions	FY 2015	Change (yoy)	
	Sales EBITDA EBIT	802.6 161.3 86.3	+71.4% +48.6% +24.1%	
	Net income	60.9	+18.0%	
	EPS (EUR/share)	2.46	+18.0%	
vidrala	Free cash flow * Debt **	88.2 404.3	+22.0% -15.0%	

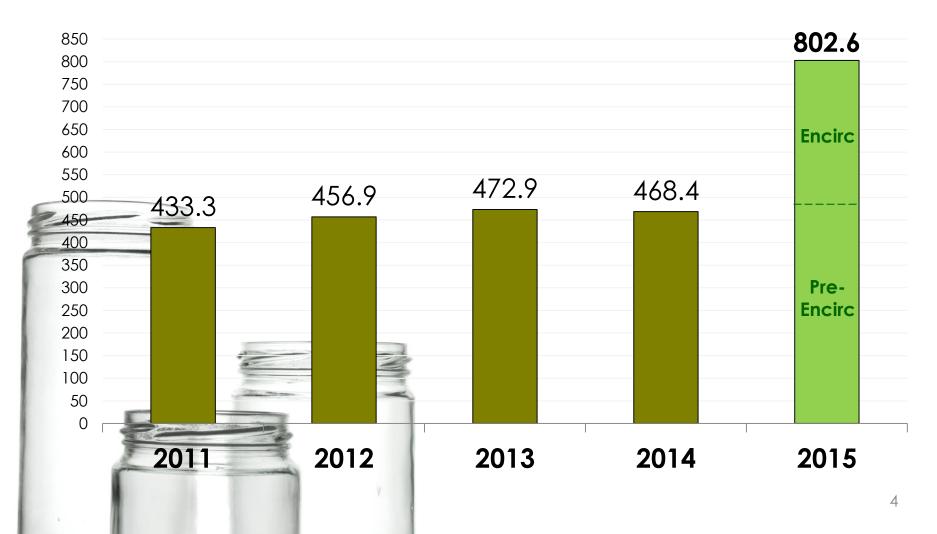
^{*} Free cash flow ex-acquistion of Encirc, as detailed in this document.

^{**} Net debt variation year over year over net debt proforma at the start of the year after the acquisition of Encirc Ltd.

SALES

vidrala

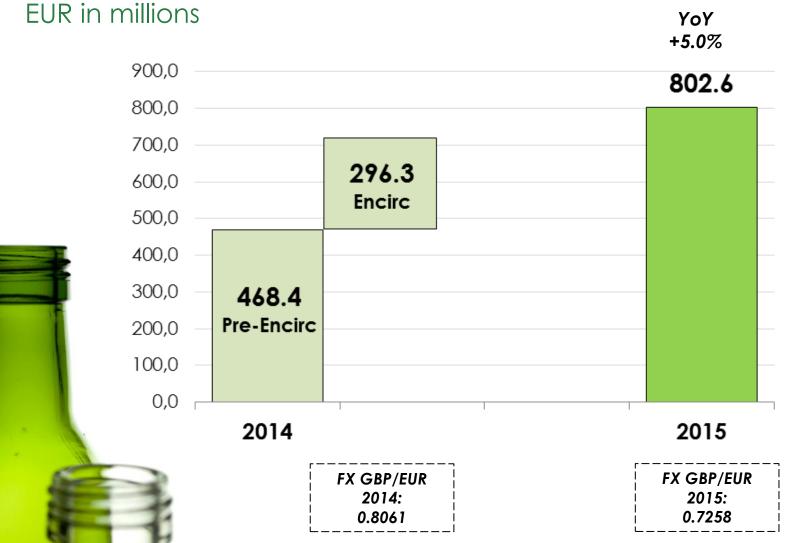
ANNUAL ACCUMULATED SINCE 2011



SALES

YEAR OVER YEAR CHANGE

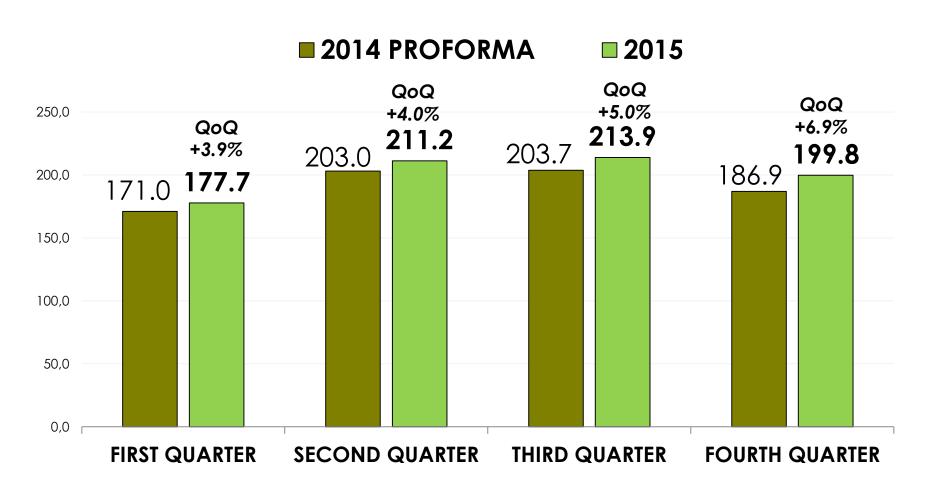




SALES

vidrala

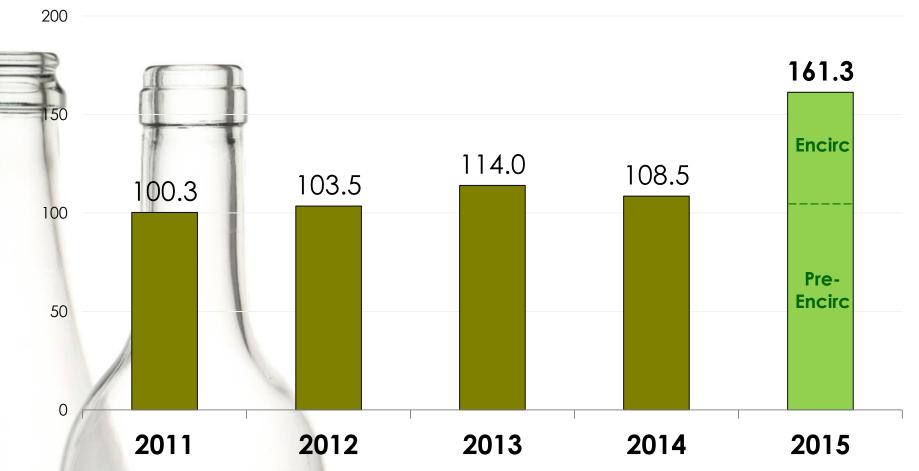
QUARTER BY QUARTER 2014 proforma vs 2015



EBITDA

vidrala

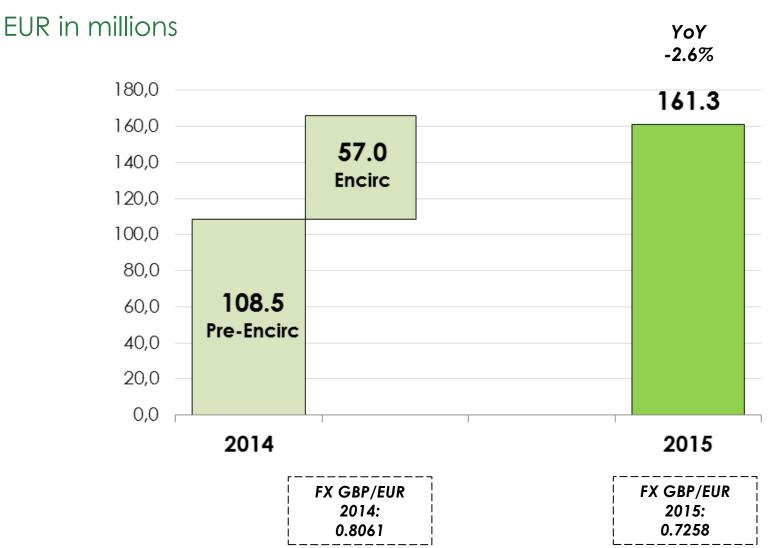
ANNUAL ACCUMULATED SINCE 2011



EBITDA

vidrala

YEAR OVER YEAR CHANGE

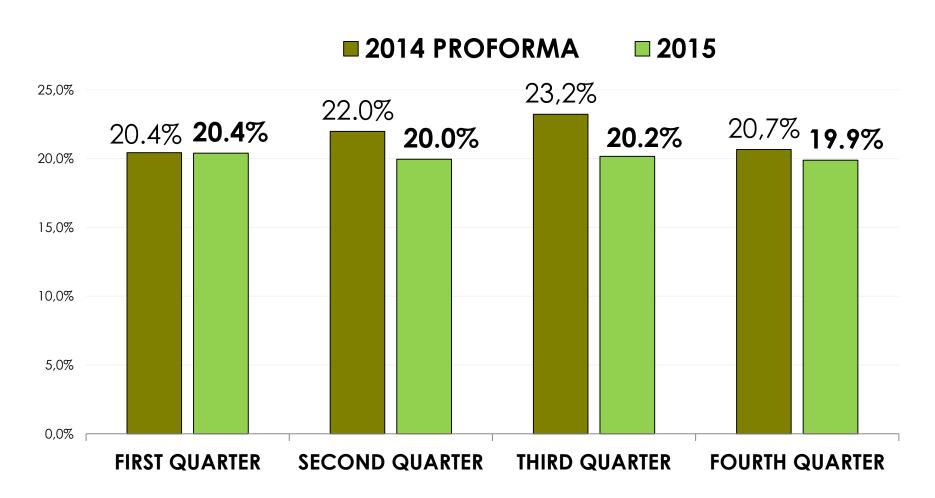


OPERATING MARGINS (EBITDA)



QUARTER BY QUARTER 2014 proforma vs 2015

As a percentage of sales

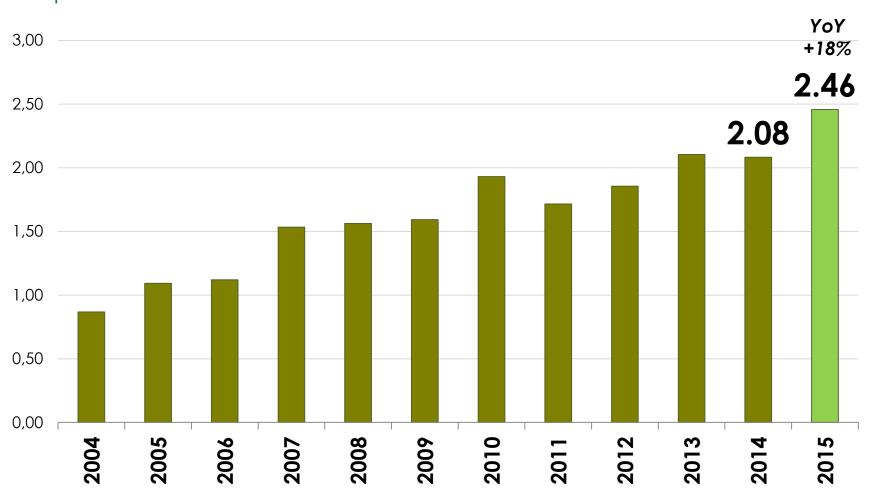


EARNINGS PER SHARE

SINCE 2004

vidrala

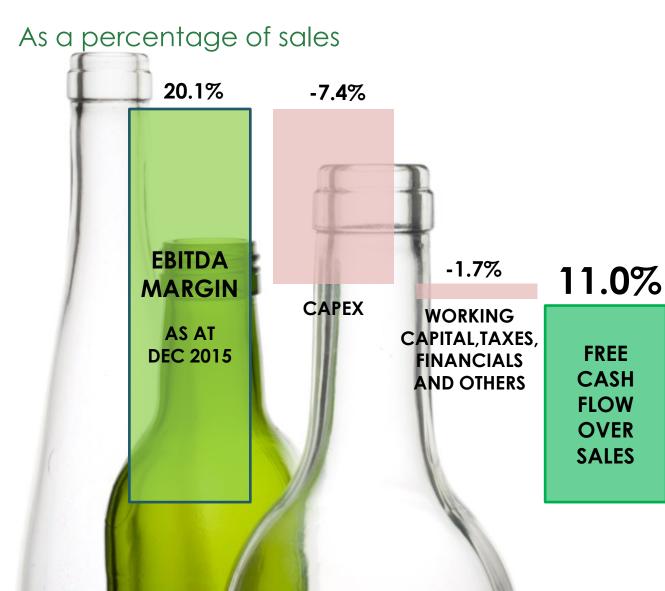
EUR per share



CASH PROFILE

CASH GENERATION FULL YEAR 2015





CASH CONVERSION 55% OF EBITDA

CASH ALLOCATION

USE OF CASH FULL YEAR 2015

EUR in millions



408.6

ENCIRC ACQUISITION

CLOSED ON JANUARY 14, 2015 88.2

ORGANIC FREE CASH FLOW 2015 16.0

DIVIDENDS AND BUYBACKS 2015

404.3

DEBT AS AT DEC 2015

2.51x LTM EBITDA

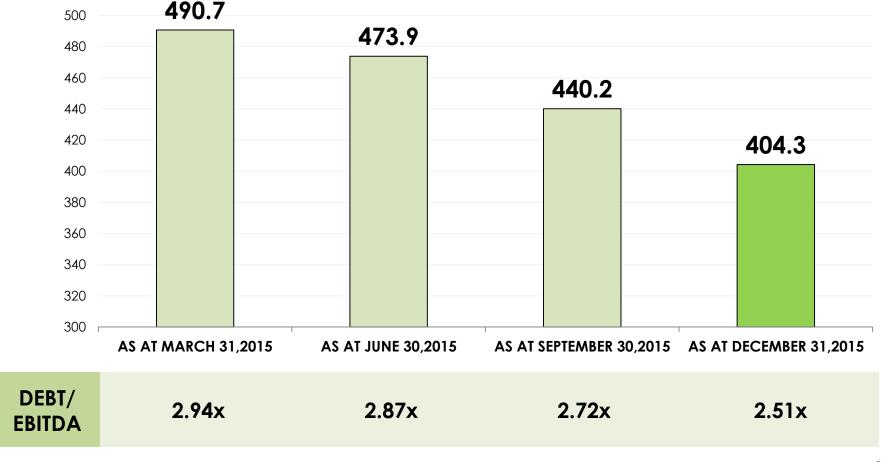
DEBT AS AT DEC 2014

67.9

DEBT EVOLUTION

QUARTER BY QUARTER CHANGE 2015







Q&A

